

Medicare Beneficiaries

WHO'S COVERED BY MEDICARE — 2021:



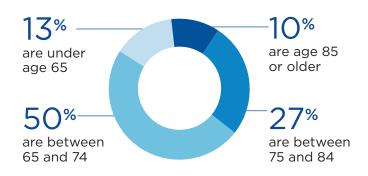
63.9M Americans are enrolled in Medicare

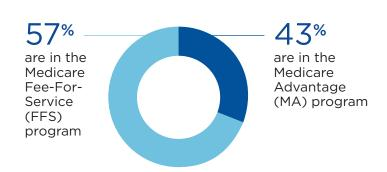


3.8M are new enrollees

WHO THEY ARE

TYPE OF MEDICARE COVERAGE







83% live in an urban metro area

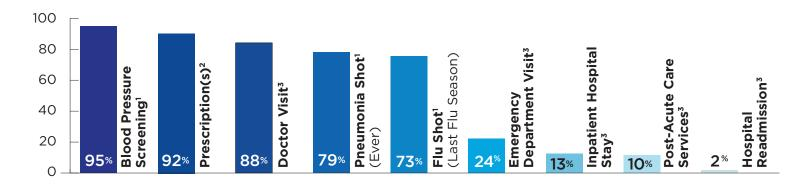


18% are also enrolled in Medicaid



76% of Medicare beneficiaries also have Part D coverage

USE OF MEDICARE SERVICES



AVERAGE TOTAL PAYMENTS (MEDICARE PAYMENTS + BENEFICIARY COST SHARE)4



\$16,839 Inpatient Hospital Stay

(213 stays per 1,000 enrollees)



\$109 Doctor Visit (13 visits per enrollee)



\$1,172

Outpatient Emergency Department Visit

(217 visits per



\$80

30-Day Prescription (52 fills per enrollee)

1,000 enrollees)

OVERALL SATISFACTION RATES AND ACCESS TO CARE



General Care⁶

Out-of-Pocket Costs⁶



Ease of Access to Doctor⁶

Wait Time of Less than One Week for a Doctor's Appointment⁷

USUAL SOURCE OF CARE⁸

69%	18%	13%
Doctor's	Medical	Other
Office	Clinic	Source*

(*Includes Other Clinic/Healthcare Center, Hospital-Outpatient, ED, Managed Care Center)

CHRONIC CONDITION **PREVALENCE**⁵

High Blood Pressure



High Cholesterol



Arthritis



Diabetes



Heart Disease



Kidnev Disease



Depression



Heart Failure



Alzheimer's/ Dementia



COPD/ **Emphysema**



¹ Based on the Medicare Current Beneficiary Survey data. The percentage reported for flu shot refers to the 2021-22 flu season.

² Based on Part D Enrollment and Utilization

³ Based on Fee-For-Service Enrollment and Utilization

⁴Based on Medicare Payments and Beneficiary Cost Share for Fee-For-Service Beneficiaries with Utilization

⁵ Based on Fee-For-Service beneficiaries

⁶ Excludes beneficiaries who reported "No Experience"

⁷ Among beneficiaries who reported an appointment (that was not a standing appointment) with a doctor within the past year

⁸ Among beneficiaries who reported having a usual source of care